

PROACE

A WORKMATE FOR EVERY JOB

From small start-up to growing enterprise, whatever the size of your business, you'll find the Proace is designed to be every van you need.

Scan the QR code to learn more about the Proace.





ALL IMAGES CONTAINED IN THIS DOCUMENT ARE FOR ILLUSTRATIVE PURPOSES ONLY. LOCAL SPECIFICATION MAY VARY.

PERFORMANCE AND EFFICENCY

ENGINE DETAILS	1.5D MT	2.0D MT/AT
ENGINE (cc)	1499	1997
ACCELERATION 0-100KM/H (s)	16.0	9.9/10.4
MAX POWER (hp)	120	145
MAX TORQUE (Nm @ rpm)	300 @ 1750	370 @ 2000
MAX POWER (kW @ rpm)	88 @ 3500	106 @ 3750

ENVIRONMENTAL PERFORMANCE	1.5D MT	2.0 D MT/AT
CO ₂ (g/km)	175	203/201
FUEL (l/100km combined)	6.7	7.7

DIMENSIONS	1.5D MT	2.0D MT/AT
HEIGHT (mm)	1910	1910
LENGTH (mm)	4980	5331
WIDTH (mm)	1920	1924
PAYLOAD (kg)	1000	1360
TOWING CAPACITY (kg)	2000	2500



TOYOTA

MANUFACTURER'S WARRANTY

For peace of mind Toyota manufacturer's warranty ensures that every trip runs smoothly with:

Manufacturer's Warranty

- · 3yrs/100,000km Manufacturer's Warranty
- · 3yrs/unlimited mileage Surface Rust/Paintwork
- · 6yrs/unlimited mileage Corrosion Perforation


For further warranty details contact your local Toyota Dealer.



TOYOTA RELAX

Toyota Relax is a testament to the confidence we place in the quality of our vehicles. After your manufacturer's warranty finishes, you can still feel complete peace of mind, with a new 12 month or 15,000km Toyota Relax warranty if you service your vehicle with us. So you can rest assured that your car is in safe hands with expert technicians, who only use genuine parts. So your Toyota stays 100% Toyota.

If you choose Toyota to service your vehicle, we'll reward your loyalty. Whenever you choose to service with us, you are eligible for a new Toyota Relax warranty - up to 10 years vehicle age or 185,000km (whichever comes first) after the expiration of the manufacturer's warranty. See Toyota Website (www.toyota.ie/relax) for more detail.







- . Multi-reflector halogen headlamps
- · Daytime running lights (bulb)
- · Anti-lock Braking system (ABS) with Electronic Brake force Distribution (BED)
- . Brake Assist (BA)
- High-mounted stop lamp (LED)
- · Rear combination lamps (bulb)
- · Vehicle Stability Control (VSC)
- · Hill-start Assist Control (HAC)
- . Intrusion alarm
- . Supplemental Restraint System (SRS) airbags
- Tyre pressure monitoring system (TPMS)
- · Fixed metal bulkhead
- · Pre-collision system with Auto emergency brake
- Driver Attention Assist (DAA) (Vehicle Sway Warning)
- Traffic sign recognition with Intelligent Speed Assist (ISA)
- · Lane Keep Assist (LKA) with Steering Control
- Dusk Sensor with High Beam Assist (HBA)
- . Rear parking sensors
- . Front Fog Lamps (LED)
- Programmable Adjustable Speed Limiter (ASL) and Cruise Control
- · Visio 180° Rear view camera
- · eCall emergency call system

Multimedia

- 4 Speakers
- · USB Connector (2) Type C
- 10" Touchscreen Display with Wireless Apple CarPlay and Android Auto
- . 10" Colour TFT for information display
- · Digital Auto Broadcast
- · Bluetooth® hands-free system

Transport

- · Smart Cargo*
- Front passenger bench under seat storage**
- . Closed upper glovebox
- . Rubber floor mats
- Open upper dashboard storage compartment

Wheels

- . 16" Steel wheel black centre cap
- . Full spare wheel

Protection

. Black protection moulding on side doors



- . Multi-spoke urethane steering wheel with audio switches
- · Privacy Glass 30% (Smoke tint)
- . Dark grey fabric upholstery
- · Black door handles
- · Black front and rear bumpers
- . Black door mirrors
- . Chrome insert on front grille





Comfort

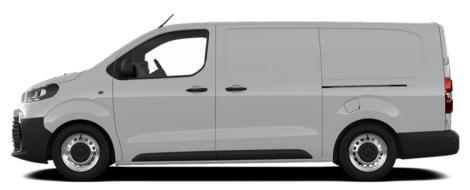
- · Manual air conditioning
- . Driver armrest
- . 2-seater front passenger bench
- . Height-adjustable driver seat
- Non-adjustable lumbar support on driver seat
- · Front power windows
- . Rain sensor
- . Front 12V power outlet (1) $\,$
- · Two sliding side doors
- · 180° opening of rear wing doors
- · Power-adjustable, autoretractable, heated door mirrors

Apple CarPlay is a trademark of Apple Inc.

*2.0 145hp LWB AT only

**N/A on 2.0 145hp AT





Performance	1.5 D 120hp Manual Medium Wheelbase	2.0 D 145hp Manual Long Wheelbase	2.0 D 145hp Automatic Long Wheelbase
Maximum Speed (km/h)	170	170	170
0-100 km/h (secs)	16.0	9.9	10.4
Nitrogen Oxides (Nox)	58.6 mg/km *	42.2 mg/km	26.4 mg/km *
Fuel Consumption Combined (WLTP)	6.7 l/100km	7.7 l/100km	7.7 l/100km
CO2 Combined (WLTP)	175 g/km	203 g/km	201 g/km
Motor Tax (Commercial)	€333	€333	€333
Transmission	6 Speed	6 Speed	8 Speed
Stop & Start System		×	

* Pending final homologation





Dimensions & Weights	1.5 D 120hp Manual Medium Wheelbase	2.0 D 145hp Manual Long Wheelbase	2.0 D 145hp Automatic Long Wheelbase
Length (mm)	4980	5331	5331
Width (mm)	1920	1924	1924
Height (mm)	1910	1910	1910
Kerb Weight (kg)	1657-1854	1765-1976	1765-1976
Gross Vehicle Weight (kg)	2656	3100	3100
Payload (kg)	1000	1360	1360
Towing Capacity (kg)	2000	2500	2500



EXTERIOR COLOURS



Icy White (EPR)



Black (KTV)



Titanium Grey (KKJ)




Silver (KCA)



INTERIOR TRIMS

Available in dark grey fabric with a unified black instrument panel that delivers a fresh image.



Dark grey fabric



KEY ACCESSORIES





PROACE PROTECTION PACK



REAR BUMPER PROTECTION PLATE

Designed to protect the rear bumper paintwork against scratching when sliding heavy or awkward loads into the boot.



FRONT & REAR MUD GUARDS

Designed to minimise water, mud and stones spraying onto your car's body.

ROOF BARS



ALUMINIUM ROOF PLATFORM COMPACT (MWB) Heavy duty aluminium platform with integrated roller bar to facilitate loading.

LWB available



STEEL ROOF PLATFORM FOR COMPACT (MWB) Heavy duty steel platform with integrated roller bar to facilitate loading.

LWB available



ROOF RACK (3 BARS)

Lockable aerodynamic aluminium design that is easy to install and remove. It combines with a wide range of specialised carrying attachments.

2-bar option available





BUILT FOR A BETTER WORLD

To the best of our knowledge, all information in this product guide is correct at the time of going to print. Details of specifications and equipment provided in this product guide are subject to local conditions and requirements and may, therefore, vary from models available in your area. Imagery used is for illustrative purposes. Please enquire with your local dealer for details on your local specifications and equipment. Vehicle body colours may differ slightly from the printed photographs in this Product Guide. Toyota Ireland reserves the right to alter any details of specifications and equipment without prior notice. © 2024 by Toyota Ireland. No part of this publication may in any way be reproduced without the prior written approval of Toyota Ireland.





